

OUT OF THE DARKNESS COMES PURE PERFECTION DRINKS CENTER COLLECTION





The So Pure Drinks Centres and Base Units epitomises the So Pure ethos, perfection through passion. With the drinks centre defining the new generation of walk-up beverage technology. Its cutting edge design, durable materials and robust construction will ensure that the So Pure Drinks Centre will be a beverage destination for any business.

The So Pure Base Units capture an alternative beverage focal point location, created with the same passion and attention to detail, offering you that prestigious drinking journey no matter the space. Unit styles are designed to be compatible with the So Pure range of beverage machines, creating a central destination point for drinks.

THE QUALITY IS IN THE FINISH

The So Pure Drinks Centre includes a choice of Borg & Overstrom Boste counter top water dispensers which can dispense instant ambient, cold or sparkling water, while our base units include optional USB & wireless mobile charge points. Externally captured within a high grade Egger Dark Olive Wood finish, creating that contemporary look only So Pure can provide.

To find out more about the So Pure Drinks Centre visit So-PureCoffee.co.uk





SO PURE DRINKS CENTRE

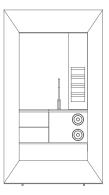
Out Of The Darkness Comes Pure Perfection

SO PURE Drinks centre

Out Of The Darkness Comes Pure Perfection

Sculpted using only the finest durable materials and robust construction will ensure that the So Pure Drinks Centre will be a beverage destination for any business.

Designed to be compatible with the So Pure range of beverage units, the Drinks Centre is a central destination point for hot and cold drinks.



FEATURES

General:

- Black MFC frame, black gloss acrylic bonded to face
- Cupboard finished all sides in Egger Dark Olive wood laminate
- Push catch doors
- Concealed bin
- Cup dispensers
- Concealed LED lighting
- Mounted on 4 swivel castors
- 18mm black MFC carcass with access at back to services

Borg & Overstrom, Boste Tap choice of:

- Boste BK5, chilled and still water
- Boste BK9, chilled and sparkling water

Options:

- With or without chilled water
- Acrylic frame available in different colours*
- Customer branding available
- Black Corian worktop
- Cup warmer unit**

Dimensions:

Front elevation: W1300mm H2316mm

Side elevation: Carcass height 2010mm

Acrylic frame height 2318mm set on a 10° angle

(actual height 2316mm)

Depth: 746mm (857mm deepest point)

^{*} Dependant on quantity

^{**} Available instead of chilled water feature
Drinks Center showing Platinum Instant (not included)





SO PURE NARROW DRINKS CENTRE

From Perfection Came Purification

SO PURE NARROW DRINKS CENTRE

From Perfection Came Purification

Created from the So Pure Drinks Centre, the narrow option provides function and form to suit alternative sized environmental locations.

Still defined by the So Pure ethos of finest materials and craftsmanship, using Egger Dark Olive wood laminate and elegant concealed LED lighting, set within a full bodied construction.

Harmonious styled to work alongside the So Pure range of beverage units. Day or night the Narrow Drinks Centre provides a distinguished drinking portal.

FEATURES

General:

- Black MFC frame, black gloss acrylic bonded to face
- Cupboard finished all sides in Egger Dark Olive wood laminate
- Cup dispensers
- Concealed LED lighting
- Mounted on 4 swivel castors
- 18mm black MFC carcass with access at back to services

Options:

- Acrylic frame available in different colours*
- Customer branding available
- Black Corian worktop

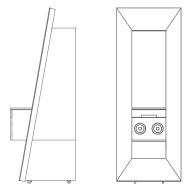
Dimensions:

Front elevation: W850mm H2316mm Side elevation: Carcass height 2010mm

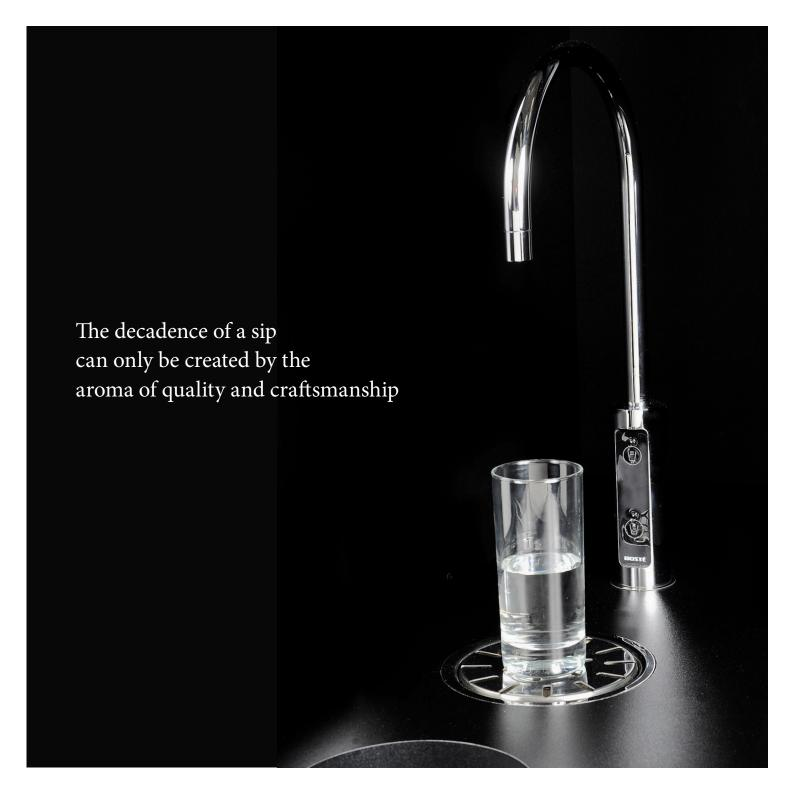
Acrylic frame height 2318mm set on a 10° angle

(actual height 2316mm)

Depth: 746mm (857mm deepest point)



^{*} Dependant on quantity
Drinks Center showing Platinum Instant Touch (not included)





SO PURE MEDIUM CURVE BASE UNIT

a seamlessly fit of inspiration, within a every changing world

FEATURES

General:

- Base unit finished all sides in Egger Dark Olive wood laminate
- Soft closing condiments draw
- Concealed bin
- Cup dispensers
- Rear storage area
- Mounted on 4 swivel castors
- 18mm black MFC carcass with access at back to services

Options:

- Wireless/Bluetooth mobile phone charging points
- Customer branding available
- Black Corian worktop

Dimensions:

Base unit height 950mm (actual height including back panel 1800mm)

Width: 720mm Depth: 800mm



SO PURE LED BASE UNIT

enlighten the aroma to experience the flavour

FEATURES

General:

- Cupboard finished all sides in Egger Dark Olive wood laminate
- Soft closing condiments draw
- Cup dispensers
- Concealed LED base lighting
- Adjustable feet
- 18mm black MFC carcass with access at back to services

Options:

- Customer branding available
- Custom colour LED lighting
- Wireless/Bluetooth mobile phone charging points
- Black Corian worktop

Dimensions:

Height: 960mm

Width: 450mm

Depth: 690mm



SO PURE NARROW BASE UNIT

when space is a premium never falture on location

FEATURES

General:

- Cupboard finished all sides in Egger Dark Olive wood laminate
- Soft closing condiments draw
- Cup dispensers
- Adjustable feet
- 18mm black MFC carcass with access at back to services

Options:

- Customer branding available
- Black Corian worktop
- Wireless/Bluetooth mobile phone charging points

Dimensions:

Height: 960mm

Width: 450mm

Depth: 690mm



From design through to manufacture we are committed to creating the perfect product for your business, and when coffee is your business you shouldn't settle for anything less than pure brewing perfection. Which is why we think there is only So Pure.

WWW.SO-PURECOFFEE.CO.UK





